

# Data Sheet/ Manual

# **Rotation Switch Series**

- Point Level Switch -

### **Principle of Operation**

The rotating measuring vane is driven by a brushless synchronous motor. Once the material level reaches the vane, it stops rotating, which is detected by a micro switch to stop the motor and switch the level output. Once the material level begins to fall and the vane is free of material the motor will restart and the vane will rotate again.

#### Typical Uses

For safe and multi-purpose solid level monitoring in all types of containers and silos, it can be used with all bulk materials with a density from starting 100g/l (> 6 lb/ft³).

#### **Function**

The slowly rotating measuring vane is stopped when covered by bulk material. The reaction torque thus generated is converted into an electrical signal.

## **Primary Areas of Applications**

- Plastic Industry powder, granular, pellets etc
- Building Industry lime, Styrofoam, molding sand, urea, cement, gypsum, crushed rock
- Food Industry milk powder, flour, salt, sugar, minerals, herbs, grain
- Paper & Pulp Industry wood chips, saw dust etc
- Chemical Industry rubber, coating, foam
- Steel Industry iron ore, coal, coke, sand, fluxes

#### Certifications

ATEX II 1/2D Ex tD A20/21 and FM DIP Cl. II, III Div.1 Gr. E, F, G

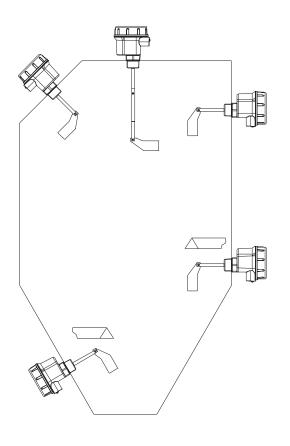


# Features:

- ATEX and FM approvals for use in dust explosion areas
- No calibration
- High reliability
- Robust
- Wide range of applications
- Enclosure rating IP66/NEMA 4
- Friction clutch protects gears against mechanical blows to the vane
- Two different probe lengths
- Selectable sensitivity for low density powders

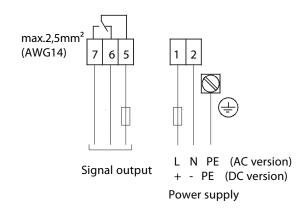
# **Typical Applications / Wiring / Dimensions**

# High or low level detector in containers and silos.

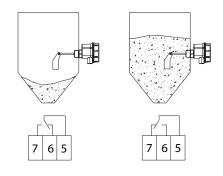


## Wiring

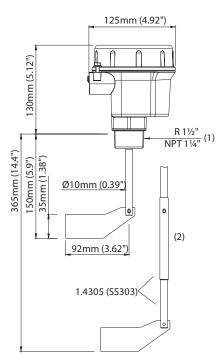
#### Electrical connection:

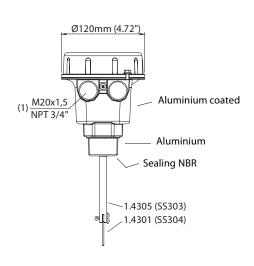


#### Switching logic:



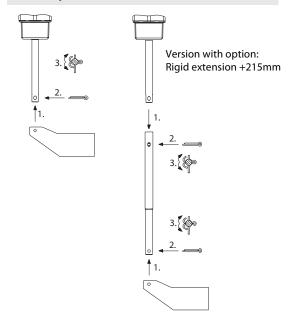
#### **Dimensions**





- (1) Order dependant R 1½" (DIN 2999) and M20x1.5 or NPT 1¼" (ANSI B 1.20.1) and NPT 3/4"
- (2) Option: Rigid extension +215mm

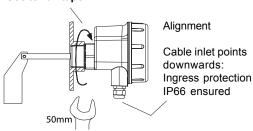
#### Assembly



#### Installation / Adjustment

#### Fixing / sealing

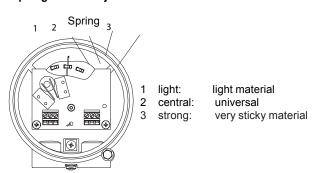
#### Use teflon tape



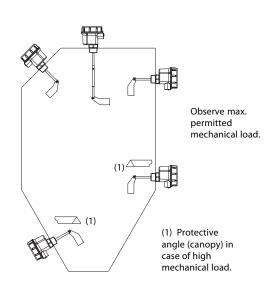
#### Cable inlet

Use suitable cable glands or conduit system. Unused entries must be tightly sealed.

#### Spring force adjustment

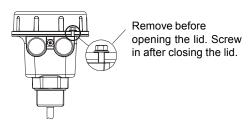


#### Installation

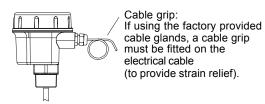


#### Installation: EX additional requirements

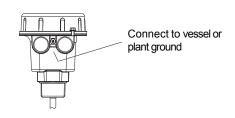
#### Lid safety lock



#### Cable grip



#### External grounding screw



#### **Mechanical Data**

#### Degree of protection:

IP 66 (EN 60529), NEMA 4

#### Bearing:

High grade slide bearing with teflon coating

Radial shaft sealing NBR (butadien-acrylnitrile rubber)

#### **Friction clutch:**

Protects the gear against mechanical blows to the vane

#### **Rotation speed of vane:**

1 rev/min

#### Signal delay:

- Vane free -> covered approx. 1.3 sec
- Vane covered -> free approx. 0.2 sec

Weight ca. 1.2kg (2.6lbs)

#### **Electrical Data**

#### Power supply AC version:

115V or 230V 50/60Hz all voltages  $\pm 15\%$ (including 10% from EN 61010) max. 4VA

24V DC ±15% (including 10% from EN 61010), max. 2.5W

#### **Signal output:**

- Micro switch SPDT
- max. 250V AC, 5A, non inductive
- max. 30V DC, 3A, non inductive
- Permitted fuses max. 5A
- Protection class
- Installation category III
- Pollution degree
- Isolation Power supply to signal output: 2225 Vrms

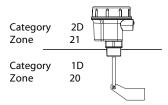
#### **Operating Conditions**

- Ambient temperature at housing -20°C (-4°F) ..+ 60°C (140°F)
- Process temperature -25°C (-13°F) ..+ 80°C (176°F)
- Max. process pressure 0.8 bar (11.6psi)
- Min. powder density  $> 100 \text{ g/l} (> 6 \text{ lb/ft}^3)$
- Bulk material grain size <50mm (2")
- Permitted mechanical loading
- max. 300N (at L = 150mm (5.9")) at the end of the shaft
- max. 100N (at L = 365mm (14.4")) at the end of the shaft

#### EX relevant data

Approvals ATEX II 1/2D Ex tD A20/21 and FM DIP Cl. II, III Div.1 Gr. E, F, G

Zone classification for ATEX



#### Max. surface temperature

Ambient temperature		Max. surface temperature	Temperature class
Zone 21	Zone 20		
+ 40°C (104°F)	80°C (176°F)	85°C (185°F)	T6
+ 50°C (122°F)	80°C (176°F)	95°C (203°F	T5
+ 60°C (140°F)	80°C (176°F)	105°C (221°F)	T4A

#### **Part Numbering**

Model RS4000 Rotation Switch Series

**Power Supply A** 230 VAC 50-60 Hz, 1 rev/min
B 115 VAC 50-60 Hz, 1 rev/min

48 VAC 50-60 Hz, 1 rev/min 24 VAC 50-60 Hz, 1 rev/min

24 VDC, 1 rev/min **Output Options** 

**S** Switch only, 1 relay Z Special Request

Housing

S Standard Aluminium Coated Mounting

TR Conical Thread 1.5" DIN 2999 (comes with M20x1.5

thread for conduit entry)
TN125 1.25" NPT Thread (comes with 3/4" NPT

thread for conduit entry)
TN15 1.5" NPT Thread (comes with 3/4" NPT

thread for conduit entry)

**Approval Standard** 

X Not Required **A2021** ATEX Dust (Grp II Cat 1/2 D Ex tD A20/21 IP6X T)

**Probe Length** 

**P15** 15 cm (5.9") P37 37 cm (14.6")

TR A2021 P15

RS4000 A

#### Accessories

RS-ADP-002

Adapter socket, 1.5" NPT galvanized, 1.25" NPT mounting thread only)

RS-CA-GLA-M20-003

Cable gland M20x1.5

RS-PLUG-M20-004

Blind plug M20x1.5

RS-PLUG-NPT-005

Blind plug 3/4" NPT, brass

Additional product warranty and application guarantees upon request

Technical data subject to change without notice.

#### Contact

Hawk Measurement Systems (Head Office)

15-17 Maurice Court Nunawading VIC 3131

Australia

Phone: +61 3 9873 4750 Fax: +61 3 9873 4538 info@hawk.com.au

www.hawk.com.au

**Hawk Measurement** 

3911 W. Van Burren STE B-7 Phoenix, Arizona 85009

**USA** 

Phone +1 888 HAWKLEVEL (1-888-429-5538)

Fax: +1 602 353 1707 info@hawkmeasure.com www.hawkmeasure.com

Represented by:

For more information and global representatives: www.hawkmeasure.com

All company or product names are registered trademarks or trademarks of their respective owners